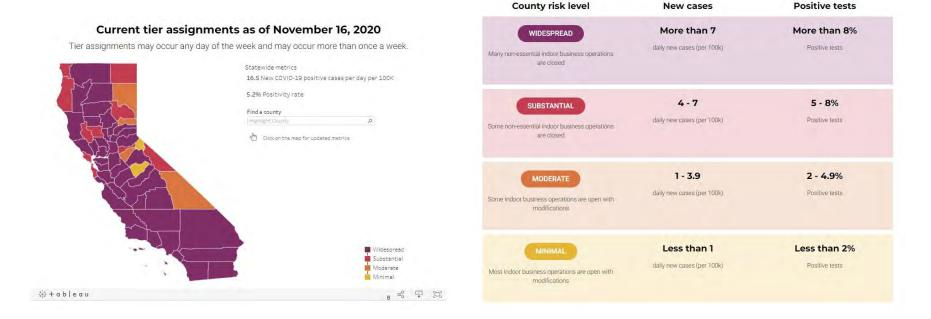


#### COVID-19 UPDATE November 17, 2020





"Widespread" tier restrictions go into effect today

#### Yuba County



#### Tier assignments may occur any day of the week and may occur more than once a week. Statewide metrics 16.5 New COVID-19 positive cases per day per 100K County 5.2% Positivity rate Yuba \* Yuba County Close 🛞 Widespread\* Many non-essential indoor business operations are closed 14.6 New COVID-19 cases per day per 100K 14.6 Adjusted case rate for tier assignment 8.2% Positivity rate N/A Health equity quartile positivity rate (as of 11/10) 3 weeks prior 2 weeks prior 1 weeks prior Current 10/27 11/4 11/10 11/16 Substantial Substantial Substantial Widespread \*See California Blueprint Data Chart for tier determination Widespread Substantial Moderate Minimal 4+ableau B 00 Ţ.

Current tier assignments as of November 16, 2020

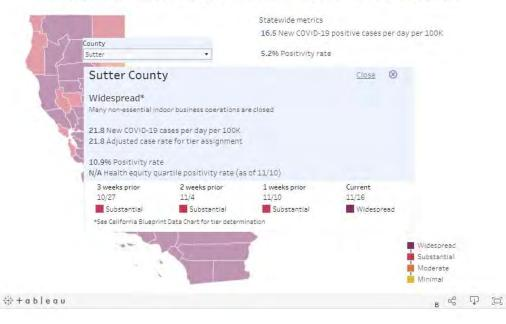
#### **County risk level** New cases Positive tests More than 8% More than 7 WIDESPREAD daily new cases (per 100k) Positive tests Many non-essential indoor business operations are closed 4-7 5 - 8% SUBSTANTIAL Positive tests daily new cases (per 100k) Some non-essential indoor business operations are closed 1-3.9 2 - 4.9% MODERATE daily new cases (per 100k) Positive tests Some indoor business operations are open with modifications Less than 1 Less than 2% daily new cases (per 100k) Positive tests Most indoor business operations are open with modifications

#### Sutter County



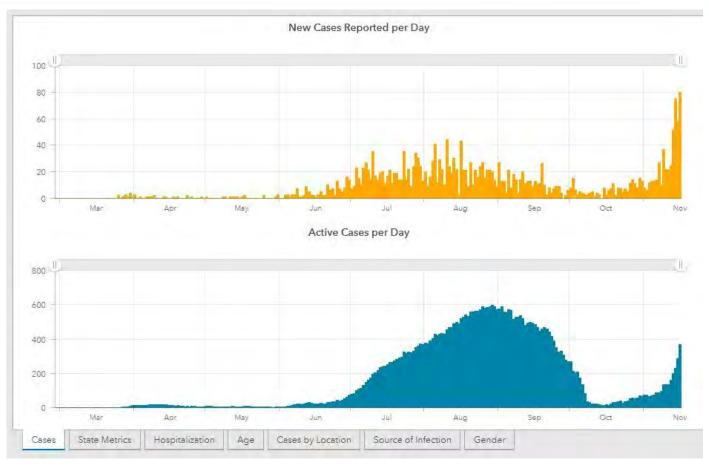
#### Current tier assignments as of November 16, 2020

Tier assignments may occur any day of the week and may occur more than once a week.

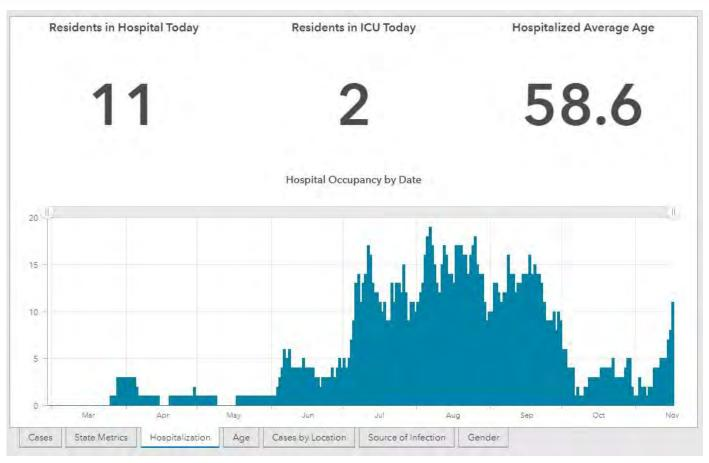




#### Sutter County – New Cases



#### Sutter County - Hospitalizations



#### Sutter County – Source of Infection



7

#### Schools



- All Yuba and Sutter schools shall pause where they currently are at in regards to their elementary in-person schooling immediately
- All grades 7<sup>th</sup> through 12<sup>th</sup> shall revert back to distance learning
- Must be accomplished no later than November 23<sup>rd</sup>



# Questions

SECTORS	Widespread	Substantial	Moderate	Minimal
	Tier 1	Tier 3	Tier 3	Tier 4
Critical Infrastructure	Open	Open	Open	Open
	with modifications	with modifications	with modifications	with modifications
Limited Services	Open	Open	Open	Open
	with modifications	with modifications	with modifications	with modifications
Hair Salons & Barbershops	Open Indoors	Open indoors	Open indoors	Open indoors
	with modifications	with modifications	with modifications	with modifications
All Retail (including critical infrastructure, except standalone grocers)	Open Indoors with modifications • Max 25% capacity	Open Indoors with modifications • Max 50% capacity	Open Indoors with modifications	Open Indoors with modifications

SECTORS	Widespread	Substantial	Moderate	Minimal
	Tier 1	Tier 2	Tier 3	Tier 4
Shopping Centers (Malls, Destination Centers, Swap Meets)	Open Indoors with modifications • Max 25% capacity • Closed common areas • Closed food courts	Open indoors with modifications • Max 50% capacity • Closed common areas • Reduced capacity food courts (see restaurants)	Open indoors with modifications Closed common areas Reduced capacity food courts (see restaurants)	Open Indoors with modifications • Reduced capacity food courts (see restaurants)
Personal Care Services	Outdoor Only	Open indoors	Open indoors	Open indoors
	with modifications	with modifications	with modifications	with modifications
Museums, Zoos, and aquariums	Outdoor Only with modifications	Open indoors with modifications • Indoor activities max 25% capacity	Open indoors with modifications • Indoor activities max 50% capacity	Open indoors with modifications

SECTORS	Widespread Tier 1	Substantal Ties 2	Moderate Tier 3	Minimal Tier 4
Places of Worship	Outdoor Only with modifications	Open indoors with modifications • Max 25% capacity or 100 people, whichever is fewer	Open indoors with modifications • Max 50% capacity or 200 people, whichever is fewer	Open indoors with modifications • Max 50% capacity
Movie theaters	Outdoor Only with modifications	Open Indoors with modifications • Max 25% capacity or 100 people, whichever is fewer	Open indoors with modifications • Max 50% capacity or 200 people, whichever is fewer	Open indoors with modifications • Max 50% capacity
Hotels and lodging	Open with modifications	Open with modifications • +Fitness centers (+10%)	Open with modifications • +Fitness centers (+25%) • +Indoor pools	Open with modifications: • +Fitness Centers (50%) • +Spa facilities etc
Gyms and Fitness Centers	Outdoor Only with modifications	Open indoors with modifications • Max 10% capacity	Open indoors with modifications • Max 25% capacity • +indoor pools	Open indoors with modifications +Saunas +Spas +Steam rooms Max 50% capacity

SECTORS	Widespread Tier 1	Substantial Tier 2	Moderate Tier 3	Minimal Tier 4
Restaurants	Outdoor Only with modifications	Open indoors with modifications • Max 25% capacity or 100 people, whichever is fewer	Open indoors with modifications • Max 50% capacity or 200 people, whichever is fewer	Open indoors with modifications • Max 50% capacity
Wineries	Outdoor Only with modifications	Outdoor Only with modifications	Open indoors with modifications • Max 25% capacity indoors, or 100 people, whichever is fewer	Open indoors with modifications • Max 50% capacity or 200 people indoors, whichever is fewer
Bars, Breweries, and Distilleries (where no meal provided) (follow restaurants where meal is provided)	Closed	Closed	Open Outdoors with modifications	Open indoors with modifications • Max 50% capacity
Family Entertainment Centers	Outdoor Only with modifications e.g. • Kart Racing • Mini Golf • Batting Cages	Outdoor Only with modifications e.g. • Kart Racing • Mini Golf • Batting Cages	Open Indoors for naturally distanced activities with modifications • Max 25% capacity • Bowling Alleys • Climbing Walls	Open indoors for activities with increased risk of proximity and mixing with modifications Max 50% capacity Arcade Games Ice and roller skating Indoor playgrounds

SECTORS	Widespread Tier 1	Substantial Tier 2	Moderate Tier 3	Minimal Tier 4
Cardrooms, Satellite Wagering	Outdoor Only with modifications	Outdoor Only with modifications	Open indoors with modifications • Max 25% capacity	Open indoors with modifications • Max 50% capacity
Offices	Remote	Remote	Open indoors with modifications • Encourage telework	Open indoors with modifications • Encourage telework
Professional sports	Open <ul> <li>Without live audiences</li> <li>With modifications</li> </ul>	Open <ul> <li>Without live audiences</li> <li>With modifications</li> </ul>	Open <ul> <li>Without live audiences</li> <li>With modifications</li> </ul>	Open <ul> <li>Without live audiences</li> <li>With modifications</li> </ul>